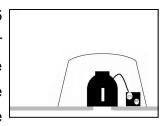


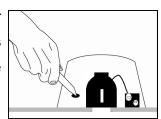
Installation and Safety Instructions

MODEL FF135 RECESSED LIGHT COVER

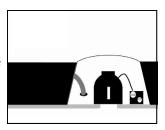
Place TENMAT FF135 cover over the fixture. For optimal performance make sure that the flange of the cover is in contact with the drywall.



If necessary, slit the cover to fit over the hanger bars and the wiring of the fixture.



The **TENMAT** FF135 Recessed Light Cover is compatible with all kind of insulation, including sprayed mineral foam, wool. fiber glass and blown-in cellulose.

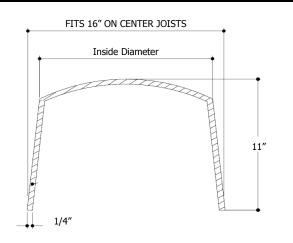


NOTE: FOR APPLICATIONS IN FIRE RATED CEILINGS (1 & 2 HR) **USE TENMAT FF109 COVERS.**

WARNING: BE SURE THE ELECTRICITY TO THE SYSTEM YOU ARE WORKING ON IS TURNED OFF; EITHER THE FUSE REMOVED OR THE CIRCUIT BREAKER SET AT OFF.

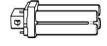
Model	Inside	Inside
Number	Height	Diameter
FF135	10 3/4"	16 1/2"

FF135 RECESSED LIGHT COVER



MAXIMUM LAMP WATTAGE AND TYPE

USE WITH LAMP TYPES AND WATTAGE AS RECOMMENDED BY THE LIGHT MANUFACTURER OR TENMAT, WHICHEVER IS LOWER, IN ORDER TO AVOID THERMAL OVERLOAD.



Compact Fluorescent Lamps 120V

13W 18W

26W 32W

42W





65W, BR 30 **90W PAR38**

incandescent light bulbs!



WARNING - USE WITH LAMP TYPES & WATTAGES AS INDICATED ABOVE.

FOLLOW THE LIGHT MANUFACTURER'S RECOMMEN-DATIONS FOR INSTALLATION WITHIN ENCLOSED SPACES.

NOTICE - FOR USE WITH THERMALLY PROTECTED FIXTURE ONLY. BLINKING LIGHT MAY INDICATE **IMPROPER LAMP SIZE**

Manufactured By

Tenmat Ltd

23 Copper Drive Newport, DE 19804

Phone: (302) 633-6600 Fax: (302) 633-6838

Email: info@tenmatusa.com www.recessedlightcover.com