Specialty Structural Engineering

CBUCK, Inc. Florida Certificate of Authorization # 8064

Evaluation Report

0f

Attic Breeze, LLC.

Solar Attic Fan Self-Flashing Series w/ Solar Panel Attached to Fan

for

Florida Product Approval

FL 13339.1

Florida Building Code 2007 Per Rule 9B-72 Method: 2 – B Category: Roofing Sub - Category: Roofing Accessories that are an Integral Part of the Roofing System

Product Name: Model Series: Solar Attic Fan Self-Flashing

Prepared for:

Attic Breeze, LLC. 4582 Kingwood Drive, Suite E-154 Kingwood, TX 77345

Prepared by:

James L. Buckner, P.E.

Florida Professional Engineer # 31242 Florida Evaluation ANE ID: 1916 Project Manager: Youry Demosthenes Report No. 09-194-SAF-Dir-S4W-ER Date: 12 / 1 / 09

Contents:

James L. Buckner, P.E. Florida P.E. # 31242

Evaluation Report Pages 1-6

CBUCK, Inc. 1334 S. Killian Drive, Suite 4, West Palm Beach, Florida 33403 Phone: (561)491-9927 Fax: (561)491-9928 Website: www.cbuckinc.net

Specialty Structural Engineering

FL #:FL 13339.1Date:12 / 1 / 09Report No.:09-194-SAF-Dir-S4W-ERPage2 of 6

CBUCK, Inc. Florida Certificate of Authorization # 8064

| Manufacturer: | Attic Breeze, LLC. | | |
|--------------------------------|--|--|--|
| Product Name(s): | Solar Attic Fan Self-Flashing Series | | |
| Product Category: | Roofing | | |
| Product Sub-Category | Roofing Accessories that are an Integral part of the Roofing System | | |
| Compliance Method: | State Product Approval Rule 9B-72.070 (2) (b) | | |
| Product Description: | The Solar Attic Fan is a roof mounted system with a 14 inch diameter fan, enclosed in a self-flashing Fan House Base vent, with corrosion resistant Zincalume alloy steel housing, including a thermal switch, and a rodent guard. The solar panel is attached directly to the Fan unit. Models: AB-201A, AB-202A, AB-251A, & AB-252A | | |
| Product Assembly as Evaluated: | Self-Flashing Solar Attic Fan with attached solar panel Fan House Base Component Mechanically Attached to Deck with screws | | |
| Fan Unit Support: Type: | Wood Deck | | |
| Description: | 15/32" or greater plywood deck, or Wood plank deck (Based on Minimum Density/Specific Gravity of 0.42) (Design of supports are outside the scope of this evaluation) | | |
| Roof Slope: | Slope shall be in compliance with FBC 2007, Chapter 15 based on the type of roof covering. | | |
| Performance: | Roof Wind Resistance: Positive Design Pressure: + 115 PSF Negative Design Pressure: - 115 PSF | | |

Specialty Structural Engineering

FL #:FL 13339.1Date:12 / 1 / 09Report No.:09-194-SAF-Dir-S4W-ERPage3 of 6

CBUCK, Inc. Florida Certificate of Authorization # 8064

| Performance Standards: | This product is not addressed specifically in the code. The test protocol, ASTM E330-02 – <i>Standard Test Method for Structural Performance</i> by Uniform Static Air Pressure Difference was performed to demonstrate compliance with the intent of the code. | |
|---------------------------------|--|--|
| Code Compliance: | The product described herein has demonstrated compliance with the Florida Building Code 2007, Section 1713.2. | |
| Evaluation Report Scope: | This product evaluation is limited to compliance with the structural wind load requirements of the Florida Building Code, as related to Rule 9B-72. | |
| Limits of Use: | • <u>Scope of "Limitations and Conditions of Use" for this evaluation:</u> This evaluation report for "State Approval" contains technical documentation specifications and installation method(s) which include "Limitations and Conditions of Use" throughout the report in accordance with Rule 9B-72.070. Po Rule 9B-72.060, the Florida Building Commission is the authority to approve products under "State Approval". | |
| | • Option for application outside "Limitations and Conditions of Use" Rule 9B-72.070(1)(e) allows engineering analysis for "project specific approval by the local authorities having jurisdiction in accordance with the alternate methods and materials authorized in the Code". Any modification of the product as evaluated in this report and approved by the Florida Building Commission is outside the scope of this evaluation and will be the responsibility of others. | |
| | • Fire Classification is outside the scope of Rule 9B-72, and is therefore not included in this evaluation. | |
| | • This report does not evaluate the use of this product for use in the High Velocity Hurricane Zone code section. (Dade & Broward Counties) | |
| Quality Assurance: | The manufacturer has demonstrated compliance of roof panel products in accordance with the Florida Building Code and Rule 9B-72.070 (3) for manufacturing under a quality assurance program audited by an approved quality assurance entity through Keystone Certification, Inc. (FBC Organization #: QUA 1824) | |

 FL #:
 FL 13339.1

 Date:
 12 / 1 / 09

 Report No.:
 09-194-SAF-Dir-S4W-ER

 Page
 4 of 6

Specialty Structural Engineering

CBUCK, Inc. Florida Certificate of Authorization # 8064

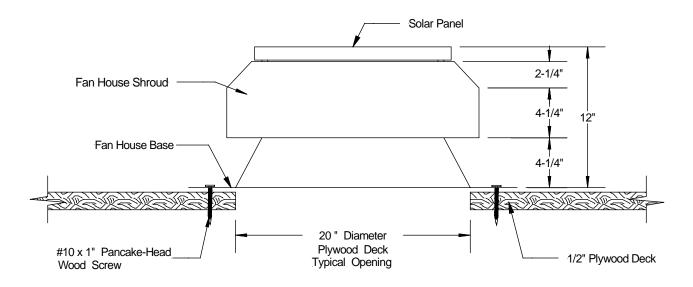
| Component(s) Material Standards: | Self-Flashing Solar Attic Fan | | | |
|-------------------------------------|---|--|--|--|
| | Dimensions Fan House Base: Fan House Shroud: Solar Panel: Overall Height: | 28 in. Long \times 28 in. Wide 21-1/2 in. Long \times 21-1/2 in. Wide 19-1/4 in. Long \times 16-1/4 in. Wide 12 in. | | |
| | Base & Shroud Material: Thickness: Yield Strength: Corrosion Resistance: | Steel 24 Ga. 33 ksi Minimum Aluminum-Zinc Alloy Coated Material shall comply with the Florida Building Code (FBC), 2007 Section 1507.4.3. | | |
| | Fastener Type: Size Standard: Corrosion Resistance: | Pancake Head Wood Screw #10 × 1 in. Minimum Per ANSIASME B18.6.1 Per FBC Section 1506.6 AND 1507.4.4 | | |
| Installation: | Installation Method: (Refer to Page 5 and 6 of this evaluation report.) | | | |
| | "The Self-Flashing Solar Attic Fan" shall be installed in compliance with the installation method listed in this report and applicable code sections of FBC 2007. The installation method described herein is in accordance with the scope of this evaluation report. Refer to manufacturer's installation instructions as a supplemental guide for attachment. | | | |
| Referenced Data: | ASTM E330-02 Uniform Static Air Pressure Difference Test By Certified Testing Laboratories, Inc. (FBC Organization ID# TST 1577) Project #: CTLA 2002W, Dated: 11 / 20 / 09 | | | |
| | Quality Assurance By Keystone Certification, Inc. (FBC Organization ID# QUA 1824) Attic Breeze Licensee # 740 | | | |
| | Certification of Independence By James L. Buckner, P.E. @ CBUCK Engineering (FBC Organization # ANE 1916) | | | |
| | 4. Engineering Analysis By CBUCK Engineering Report #C09-194, Dated: 12 / 1 / 09 | | | |



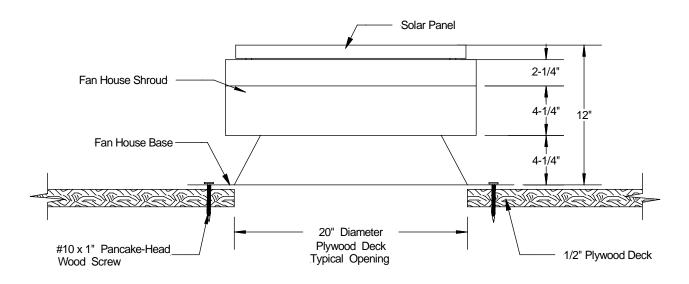
Specialty Structural Engineering

CBUCK, Inc. Florida Certificate of Authorization # 8064

Installation Method Attic Breeze, LLC. Self-Flashing Solar Powered Attic Fan Attachment Assembly







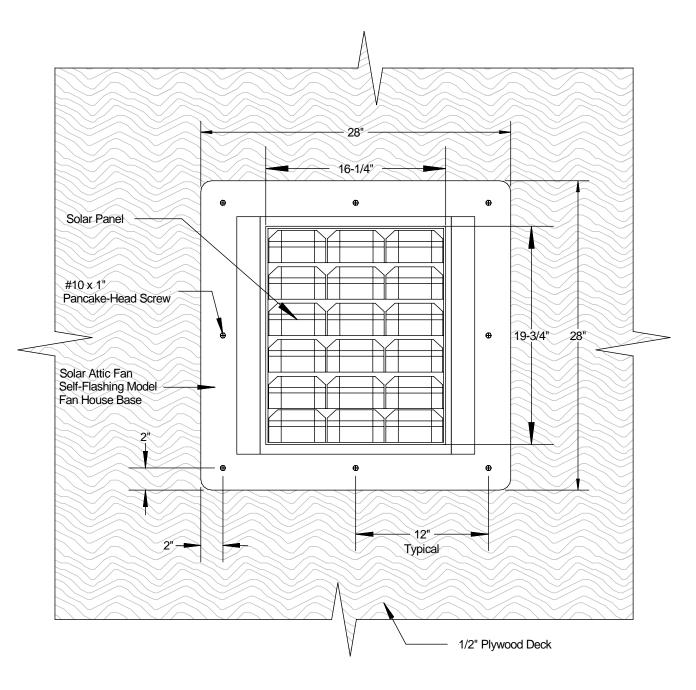
Assembly Side Section View



Specialty Structural Engineering

CBUCK, Inc. Florida Certificate of Authorization # 8064

Installation Method Attic Breeze, LLC. Self-Flashing Solar Powered Attic Fan Attachment Assembly



Assembly Top Plan View